

# the WI Tyne & Wear South

### **News Bulletin 20**

12<sup>th</sup> August 2020 Charity Number 1099003

#### Hello Everyone

I hope you are all well and safe. Here we are within week 20 of our news bulletin and it seems like we have settled into the new normal. Our lives are quite different to what they were a few months ago and it seems we must stay this way for a while longer. I am heartened to see the efforts that many of our WI's are making to keep in touch with their members.

The Board of Trustees are tentatively making arrangements to move back to the office as Perth Green is reopening this week. In order to keep everyone safe, the office will not be open to members until further notice. Joanne continues to have the phone re-directed to her mobile and of course we are always reachable by Email and via Facebook. On return to the office, hours will change to 9-4.30 on Tuesdays and Wednesday's, this means Joanne is working the same number of hours but her exposure to the risk of infection is restricted to two days. From the beginning of September these news bulletins will continue on a fortnightly basis which will free up some time for Joanne and myself to work on some other Federation work.

I am taking a little break this week and we have taken up residence in a little cottage in Grasmere in the Lake District with 2 of our grandsons. So far, we have taken a couple of walks and I have played in goal for the boy's football. The cottage has a huge back garden and they are learning to play cricket with their Grandad. There are obviously places that are very busy but we are able to keep our distance and only choosing to go to places when we know it will be quiet.





My photo last week has inspired some of you to go and have a hunt through old photographs. I love looking at the fashions and haircuts from when I was younger. Lynda Alexander from Washington Station sent us this picture taken a while ago,

sitting on Elvis's Harley Davison in Memphis. She's hoping to go back in 2022. Let's hope things are more like normal by them.

There's no show without Punch – here's are very own Joanne sporting a lovely haircut, a boy's tee-shirt but wearing a brilliant smile. She thinks her Mam cut her hair when she was looking down to read a book hence why it is very short.



Look out for a competition soon to see if you guess who's who? but in the meantime, carry on sending your old pictures in.



Congratulations to Elaine Wright, our Federation Vice Chairman, President of Washington Station and her husband Steve who celebrate their Sapphire Wedding Anniversary this week, here's to the next 45! What a beautiful picture of them.

### What have you been upto this week?

This photo shows some tabards for an African baby charity. There were made by Molly Godderidge, Washington Station WI member and her friends, some who live in other parts of the country. An excellent effort ladies – well done!



Sisters of Shields WI had a sip and paint session by Zoom with the Tiddly Painter. 19 members



joined in and they had great fun and all produced works of Art. Well done everyone we will look forward to your first exhibition.

### Things to do in the next few weeks

As it looks unlikely that many of our WI's will be restarting in the near future, if your WI is having a zoom event or any other event, and you have capacity why not invite other Federation members to attend? Just share the invitation via the Federation, email or Facebook. I am sure that many will appreciate it.

#### Do you like reading?

Did you know that you can join Gateshead Library free and online, even if you don't live in Gateshead? Go on, join today!

This month's book club book is The Art of Dying by Ambrose Parry, and is available via Borrow Box, Gateshead's digital collection which gives 24-hour access to both e-books and audio books COMPLETELY FREE! These download to your phone, tablet or laptop. They don't download to Kindle.

https://www.gateshead.gov.uk/article/10240/Join-the-library

### TEAM FEDERATION



The Federation committees have been reviewed and we are now organised into the following committees:

**Membership and Current Affairs Committee** 

Deals with all WI issues like recruitment and retention of members, Advisers, IFEs, Annual Meetings, Campaigns and this committee is now open to all members Meets bi - monthly 6 pm on the third Thursday of the month.

**Events and OpportunitiesCommittee** 

This committee arranges all the fun things like Visits, Quizzes,
Afternoon teas, Craft groups, Workshops and Courses,
and lots more social events that add to the benefits
of being a WI member.

Meets every month 6pm on the second Wednesday of the month

Come and join us!

Come and take part in planning activities for the whole Federation

Contact the Federation Office or Margaret Carter for more details.

The pandemic has given a new dimension to the work of the Federation Board of Trustees and Committees. We are currently have: The Board of Trustees, the Events and Opportunities Committee and the Membership and Current Affairs Committee. The Committees were reconstructed at the beginning of this year at the Trustees strategic planning day when we planned out a whole years' worth of activities, events and strategic development covering all aspects of the WI and our Federation – we didn't plan the pandemic and as a result many of our plans were cancelled or halted.

Over the past 6 month we have had to develop a whole new normal and our world will never be quite the same again but our resolve to take our Federation forward is as strong as it ever was.

### Could you contribute to our Federation Team?

We are looking for positive proactive women to be co-opted onto the Board of Trustees and to both of our Committees. Everyone has something to contribute whether your interest or experience is in arts, crafts, cooking, management finance, culture or sport we would love you to join us. Please contact me if you would like to join us or if you would like to chat about the opportunities. Don't assume you have to have been a member for a long time. Give me a ring on 07718 231984, drop me an email <a href="macarter1@hotmail.co.uk">macarter1@hotmail.co.uk</a> or message me on Facebook. This is a chance to make even more friends in the WI, your skills are valuable, we need you.

P Y A B M S J F P T T X M F E V E I E L O P O C W X O N L M T I Z E P D Q R Y F O A E T A G A D T E N N E T R R L Q Z N E P N O O S S O A Q Y O N S E P C J I E C L E M R A I A Y R L O N Y D A A J E L R H I N U I Z I G O F B B L C Z N Q H D A Q U A M A R I N E R R Z K L A M E T H Y S T U J A D E S A P P H I R E T A M B E R S H R U B Y N

Puzzle – Following on with the theme of gemstones - see how many more gemstones you can find in this puzzle!

AGATE AMBER AMETHYST AQUAMARINE BERYL CORAL DIAMOND EMERALD GARNET JADE JASPER JET ONYX OPAL PEARL
RHINESTONE
RUBY
SAPPHIRE
TOPAZ
TURQUOISE
ZIRCON

### Read and Rhyme -





Another three excellent books for you to read this week – enjoy!

A Good Marriage
by Kimberley McCreight

McCreight is a master at building the psychological tensions as lawyer Lizzie is embroiled in the case of her old friend, Zach who

is accused of murdering his wife. As Lizzies journey to the truth gets darker, its clear something isn't write right with his story. Its chilling and well paced.





The Boyfriend
by Laura Southgate: This is Laura Southgate's debut novel and relatable to all. It
follows 17 year old Erica pull towards adulthood and the turmoil of emotion. Danny
is 42 and has charming presence that attracts everyone around him. A tale of sexual
desire and the human capacity for healing and growth.

Kate and Clara's Curious Cornish Craft Shop

Opening up a craft shop in the picturesque harbour town, Kates mind is captured by a 60 – year old love story told via beautiful paintings and embroideries. It is clear her shop

has a mysterious history and when Jack, owner of the local shop offers to help they discover the share similarities with Clara and Arty from the 1950's.



## A poem for Tea

When the world is at odds
And the mind is at sea
Then cease the useless tedium
And brew a cup of tea

There is a magic in it's fragrance
There is solace in it's taste
And the laden moments vanish
Somehow into space.

The world becomes a lovely thing
There's beauty as you'll see
All because you briefly stopped
To brew a cup of tea

tea-enthusiasts.com

### Post Bag -



"Thank you. Really enjoyed the news bulletin. Look forward to it more than good housekeeping!! Helps us all keep connected \\ \mathbb{O} \\ \m

"Thank you for the updates and information it really does make me feel connected". Gill Graham Washington Station.

Remember the ongoing things we are currently undertaking – please let us know if you wish to be involved with of them

- 'Pen pal Scheme' linking members from different WI's, letters could be either by traditional means or e-mail.
- Boomers to Zoomers As the weeks have gone by, we have found that we are depending more
  and more on digital methods of keeping in touch with each other. As a Federation we want to
  help anyone who needs a hand to become more proficient. We have asked if anyone needs
  group or one to one training on Facebook and Zoom.
- Craft Boxes Some WI's have agreed to do craft boxes each month All to share ideas for craft boxes with the office
- 100 club
- Offer to hold a 'show' to show our lockdown crafts this will probably take place once we get back to normal but it has given some members something to focus on.



It's a few weeks since we have had a chocolate recipe and this is a corker!



Makes 9 large brownies


750g chocolate hazelnut spread 3 large eggs 105g plain flour 1 tsp vanilla 70g hazelnuts, chopped

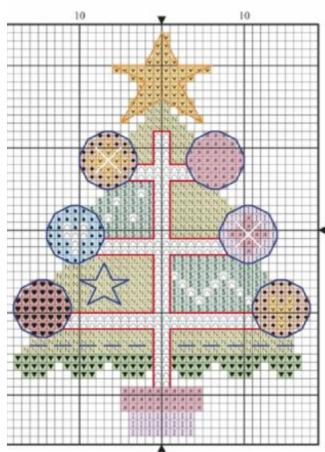


- 1 Preheat the oven to 180°C/160°C fan/gas mark 4. Line a 20cm square tin with non-stick parchment paper.
- 2 In a large bowl, combine 450g hazelnut spread, eggs, flour and vanilla. Mix until well combine. Fold in 60g of hazelnuts.
- 3 Pour the mix into the prepared tray and spread evenly.
- 4 Bake for 20-25 minutes or until a skewer is inserted and comes out slightly gooey. Allow to cool fully in the tin.
- 5 Warm the remaining hazelnut spread slightly in the microwave for 10-20 seconds.
- 6 Spread the hazelnut spread over top of the cooled brownies. Sprinkle on the remaining 10g of hazelnuts.
- 7 Use a sharp knife to cut the brownies into nine squares. Serve as is or warmed with some vanilla ice cream.



<u>Christmas Corner</u> – make an early start on Christmas Cards – if you need this pattern printed out larger please contact Joanne and she can pop one in the post.



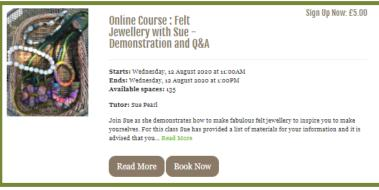


	Anchor	DMC	Madeira	
0	1	B5200	2401	white
	35	3705	411	red
×	62	3805	703	pink
1	108	210	802	lilac
\$	186	959	1113	emerald
Y	227	910	1302	mint green
N	254	907	1301	green
0	289	445	103	yellow
٧	298	972	107	orange
	329	3340	301	peach
	433	996	1103	blue
Bad	kstitch in	one str	and	
	1	B5200	2401	white
_	122	161	905	lavender blue
_	210	367	1206	almond green
_	227	910	1302	mint green
_	329	3340	301	peach
9x7	GN AREA 5cm (3½x	14 HPI (2 2%in)	8-count ev	gh x 40 wide enweave) r stranded cotton

### Join Denman Meetings – these are coming up......













Quite a short but sweet bulletin this week, remember to send all your pictures and stories for next week.

Thank you for reading.

Margaret Carter - Chairman - Tyne and Wear South Fed of WI's

Office number and email 0191 5845814 twsfwi@btconnect.com

Margaret Carter 0191 4165269, 07718 231984 macarter1@hotmail.co.uk

For information and support on domestic abuse, contact:

- Police: 999 press 55 when prompted if you can't speak
- Refuge UK wide 24-hour helpline: 0808 2000 247